Synthesis and Antitumor Activity Evaluation of New 2-(4-aminophenyl) benzothiazole/oxazole/imidazole Derivatives

Elham Ezz El-Arab^{1#}, A. I. El-Said¹, M. S. Amine² and H. H. Moharram¹

¹Department of Chemistry, NODCAR (National Organization for Drug Control and Research), Giza 12311 and ²Chemistry Department, Faculty of Science, Banha University, Benha, Egypt.

> A NEW series of 2-(4-aminophenyl)benzothiazole and related structure compounds, bearing thiocyanate, thiol in the 3 postion as well as new condensed benzothiazoles and related structure compounds having thiazolones, tetrazole, oxadiazole have been synthesized . All the newly synthesized compounds were screened for their anti-tumor activities. The results revealed promising effects against most of the cancer cell lines.

> Keywords: 2-(4 aminophenyl) benzothiazole/ benzoxazole/ benzimidazole, Tetrazole, oxadiazole, Thiazole, Oxobutanoate, Tolyiformamidine, Chlorophenylformamidine, Anticancer agent.

The relationship between chemical and biological activity was found of interest to pharmacologists and medicinal chemists, it was the basic of attempts to design compounds of therapeutic value. The structural simplicity and synthetic accessibility of benzothiazole⁽¹⁻⁴⁾, benzoxazole and benzimidazole series show remarkable antitumor properties. A series of potent and selective agents derived from 2-(4-Aminophenyl)benzothiazole structure was extensively examined and developed during recent years to have antitumor activity since 1996⁽⁵⁻¹⁹⁾, Unexpectedly, it was found that , 2-(4-aminophenyl) benzothiazole and related structure derivatives inhibit cancer cell growth with nanomolar scale against a large panel of human cancer cell lines particularly breast, colon ovarian cell lines in in-vitro anticancer against and National Cancer Institute (NCI) with a screening program of the characteristic biphasic dose-response relationship. The original (unsubstituted) member of this series, 2-(4-aminophenyl) benzothiazole was considered to be "Lead "approach to drug discovery of new anticancer agents. They are, therefore, used as important intermediates for synthesis of a variety of potent commercial drugs⁽²⁰⁻²²⁾. For example, chemical structures of these drugs here pimobendan (ionodilator), mebendazole (anthemintic) , phortress, Albendazole and

[#]Corresponding author e-mail: elhamezz@hotmail.com.

Elham Ezz El-Arab et al.

Omeprazole. Phortress8 (NSC 710305) as shown in Fig.1. Motivated by the above observations and as extension of on our previous study⁽²³⁻²⁴⁾, we planned to synthesize new series of 2-(4-aminophenyl) benzothiazole derivatives including (benzimidazole / benzoxazole/ benzothiazole substituted in the 3-position of the phenyl ring by thiocyanate or thiol substituents. All the newly synthesized compounds were evaluated for their antitumor activity against nine cancer types comprised of approximately 60 cell lines at NCI at USA.

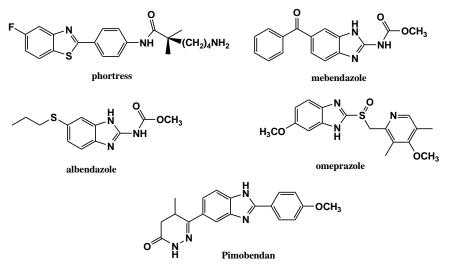


Fig.1.

Results and Discussion

Chemistry

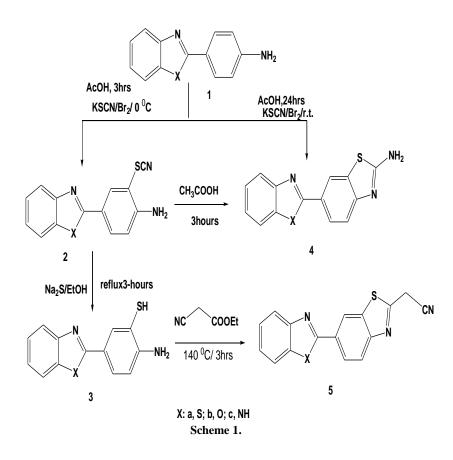
The key starting material 2-(4-aminophenyl) benzothiazole and its structures (1a-c) were prepared as previously reported⁽²⁵⁾ by the condensation of 4-aminobenzoic acid with 2-aminothiophenol, 2-aminophenol or 1, 2-phenylenediamine, respectively, in presence of polyphosphoric acid at high temperature.

One-pot reaction of appropriate 1a-c with thiocyanogen generated from bromine and alkaline thiocyanate in acetic acid medium afforded different compounds. So, when the reaction was carried out at zero temps for 3 hr. The compounds 2a-c thiocyanate benzeneamine were formed.

On the other hand, new amino thiazole derivatives 4a-c were formed when the reaction was carried out with stirring at room temperature for 24 hr. Also, it were formed when compounds 2a-c was heated in acetic acid at 60° C for 3hr to give 4a-c. When compound 2a-c was reacted with sodium sulfide in ethyl alcohol, substitution of the thiocyanate by thiol was occurred at 3⁻postion of 2-phenyl group to afforded 3a-c derivatives. The latter compounds

Egypt. J. Chem. 59, No. 6 (2016)

were reacted with ethyl cyanoacetate at 140^oC for 3 hours to give thiazol-2acetonitrile derivatives 5a, b as shown in Scheme1.

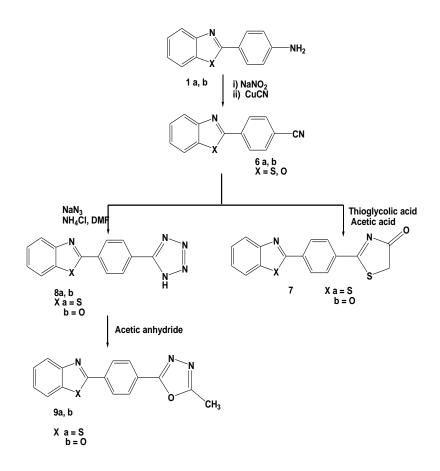


Moreover, the action of copper (I) cyanide on diazonium salts of compounds 1a-c at $60-70^{\circ}$ C for 15 min furnished compounds 6a, b through the Sandmeyer reaction. Cyclocondensation occurred between the latter compounds with thioglycolic acid in boiling glacial acetic acid to form thiazolidin-4-one derivatives 7a-c as shown in (Scheme2).

On the other hand, reaction of 6a, b with sodium azide and ammonium chloride in DMF gave tetrazoles analogs of benzothiazole/ benzoxazole structures of compounds 8a, b. 2-Methyl -1, 3, 4- oxadiazoles derivatives 9a,b were prepared through thermal rearrangement of compound 8 by heating with acetic anhydride - The reaction was represented as ring openings of tetrazoles to give intermediates which loss nitrogen to give new oxdiazoles rings⁽²⁶⁾. When 2-(4-aminophenyl) benzothiazole and its derivatives 1b,c

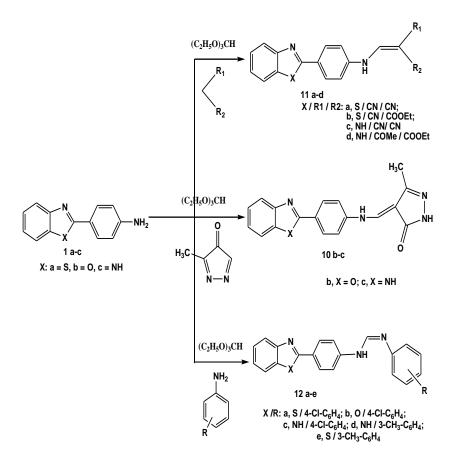
Elham Ezz El-Arab et al.

reacted with 3- methylpyrazolone and triethyl orthoformate gave methylene -3 - 1 H - pyrazolo- 5 - (4H)- one compounds 10b,c. Also,1a, b reacted with triethyl orthoformate and active methylene aliphatic compounds as malononitrile, ethyl cyanoacetate, ethyl acetoacetate and afforded methylenecyanoacrylate (oxobutanoate) derivatives 11a-d. As well 1a,b reacted with aromatic amino as compounds and triethylorthoformate and gave formamidine derivatives 12a-e as shown in Scheme 3. The structures of the synthesized compounds were assigned on the basis of elemental analysis ,IR,¹H-NMR and mass spectra data .The compounds were screened for their *in-vitro* antitumor activity.



Scheme 2

Egypt. J. Chem. 59, No. 6 (2016)



Scheme 3.

Biological screening (antitumor activity)

The hetero cyclic compounds, prepared in this study, were evaluated according to their cytotoxic and /or growth inhibitory effects of the compounds were evaluate *in vitro* against approximately 60 human tumor cell lines derived from nine neoplastic diseases ,namely: leukemia(L), non-small cell lung cancer(NSCLC),colon cancer (CC),central nervous system cancer (CNSC), melanoma(M), ovarian cancer(OC), renal cancer (RC),prostate cancer(PC) and breast cancer (BC) at NCI, Bethesdas, USA. The *in vitro* screening program was based upon the use of multiple panels of 60 human tumor cell lines, against which the compounds were tested at tenfold dilutions of five concentrations ranging from 10⁻⁴ to 10⁻⁸ M. After incubation of 48-h continuous drug exposure protocol was followed, and a sulforhodamine B protein assay was used to estimate cell growth⁽²⁷⁻²⁹⁾. All the newly synthesized compounds were offered for testing their anticancer activity according to *in-vitro* drugs screening

protocol of the institute. Compounds 2b,3b,7a,c,9b,10c,12a,b and 12c were carried out against 60 human tumor cell lines drived from nine cancer types L,NSCLC, CC,CNS, RC, PC and BC.

The results were reported both as dose response curves and pictographically as "mean graphs" compounds were consider to be active only if their $LogGI_{50}$ values less than -4.5 compared to 5-Fluorouracil(5-Flu) the NCI standard anticancer agent.

The obtained data revealed that most of the newly synthesized compounds showed potent antitumor activity as shown in Table 1.

Both compounds possess Log GI_{50} values lawer than -4.5 or-5,showing a notable activity level. Among the tested compounds , compound 10c demonstrate higher activity than standard against the following cell lines L and BC LogGI_{50}-7.18 and -8.0 respectively as shown in Fig.2.

Also, Compound 2b showed higher activity than standard against the following cell line CNS and L. $LogGI_{50}$ -7.16 and -6.6, respectively as shown in Fig.3.

*No. of Comp.	L	CNS	NSCL	BC	MC	CC	RC	OC	РС
2b	-6.66	-7.16	-5.42	-4.86	NT	-4.87	-4.91	NT	-5.06
3b	-5.11	-4.97	-4.93	-5.21	NT	-5.09	-4.94	-5.12	-5.16
7a	-4.88	-4.55	-5.74	-5.12	-5.13	-5.51	NT	-4.80	NT
7c	-5.24	-4.53	-5.49	5.05	-4.80	-4.78	-4.76	-4.64	-4.50
9b	-4.59	-4.79	-4.58	NT	-4.81	NT	NT	NT	NT
10c	-7.18	-4.84	-4.70	-8.0	-NT	-4.74	NT	-4.83	NT
12a	-5.02	-5.11	-5.40	-5.03	-6.84	-5.02	-4.93	-5.03	-4.78
12b	-4.63	-4.98	-5.40	-5.03	-5.02	-4.96	-4.93	-4.95	-5.72
12c	-6.20	-4.68	-6.32	-5.58	-6.41	-6.16	-6.08	-5.27	NT
5-FU ^a	-6.25	-5.87	-5.70	-5.47	-6.03	-6.73	-6.24	-5.74	-6.03

TABLE 1. In-vitro disease-oriented anti-tumor screening.

LogGI₅₀:Log concentration which able reduce cell growth to 50% (a).NCI's data for 5-Flourouracil NSC 19893(NCI standard compound.).

Egypt. J. Chem. 59, No. 6 (2016)

vational Canc	er Institute Dev	elopmenta hera	peutics Program	NSC: 731366 / 1	Units: Molar	33PL: 002N E	xp. ID:0403NS80
Mean Graphs				Report Date: April 19, 2004		Test Date: March 15, 2004	
ineVCell Line	Log_g G190	G150	Leg _{je} TGI	TGI	Lag _{ge} LCSO	L	C50
edena		1	-	1	2 5200		1
HL do TB	671	and the second se	-6.26	and the second se	514		
K 562	631		> -4.00	1	> 400		
MOLT 4	693	and the second se			> -4.00		
RPME 8226	4 51		4.27	•	> 400		
SR	4.69	Statement Statement	> 400	1	> -4.00		
on Small Cell Long Caster				and the second profit management			
AS49 ATCC	453	-	> -4.00	1	> 400		
EKSX	5.14	100	417		> 400		1
HOP 42	4.22	Sec. 1	> 400	5	> 400		1
HOP 92	4.57		412	1	> -4.00		
NCI-H236	5.00	-	4.51	H	> 400		
NOTH23	4.3	1	413	1	> 400		1
NO-H322M	4.04		+ 05		> 400		1
NCI H490	+ 58		> 400		> -4.00		1
NCI-HS22	» ÷00	Territoria.	> 400		> 400		
Normala NorCascer			* 7W		1.00		
COLD X6	451	-	> 400		> 400		
HUT III	432	2	> 400		5 400		
HCT 15	422		> 400		> 400		
HC1 17 HT29				2	5 400		
KMI2	452		× 200		> 400		
	457	1	427	1			
54 0.20	45	1	> 400	1	> 4(0		
NS Curver							1
SF 288	-1 63		4 (8		> -4 (1)		
\$7.295	-4.65	5	> 400	1	5 4 (I)		
St est	463	1	4.9		> 400		
SNB 19	2.38	-	> 400		> 4.00		
518-35	* 16		.6.17		s -4.00		1
1.251	-2.63	1	4.22	1	> 400		1
elatoria							
LOVINM	(4*)	1	433		404		
MIT	232	-	4.06		> 400		
SK MEL 2	401	and the second sec	× 400	*	> 400		1
SK VEL 13	255		> 100		> 400		1
SK MEL S	4 5.		4.15	-	4.09		1
1400.05*	4.69		4.22	1	> 40		1
140041	4 52		4.15	1 C	4.08		1
varian Canzer	***		110				
IGROV1	424	-	> 40		> 400		
01(248-)	430		5 400		5 400		
DVC485					> 400		
01048-3	444		1.01		5 400		1
	4.15		> 400				1
SK OV 3	-4.20	and the second	s -100	and the second s	> 400		11111111111111111111111111111111111111
mai Caster The D	6.T-	-					
"56-0 1495	4.51		> +00	0	> 400		
YCHY	4.9	7	> 400	1	> 400		
	471	1	4.26		> 400		
(481)	459		4.24		> 400		1
RXE (9)	476		4.23		> 400		
SNIX	-4.91		4.19		-4 07		
TK-10	474	1	4.36	1	> 400		
10.31	-4 33	-	> 400	-	> 400		
osiale Carcer	eter mentionet and an alter and						
PC-3	-5.06		-4 09	1	> 400		
DL-145	-4.34	-	> 400	4	> -4.00		
reasi Cancer							
MCF7	-4 36	1	> 4.00		> 400		
NCI ADR-RES	-4 59	-	4.09	1	> 400		1
MD4-MB-23I/ATCC	2.64		4.37	H	> 400		E.
HS STIT	4 17	1	4.04		> 400		3
MD4. MB 435	458		415		> 400		1.1
BT-549	451	-	> 400		> 400		1
			7 - W	1	1		
G_MID	(1)		118		-4 03		
da	-4.81 2.35	the second s	-4 18 2 08	-	= -03 L12		
eria ange		the second s	- 03		112		
.ht	3.16		216		1 1 14	1 1 1	
		+1 0 -1 -2	.] .] .	2 4 9 4	3 3	<u> </u>	
	e3 e2	A D J J			ato 14, 1	4 4	0 4 2

Fig. 2. It represent higher activity for compound 10c than standard against the following cell lines L and BC LogGI50 -7.18 and -8.0, respectively

Elham Ezz El-Arab et al.

ational Cancel	r Institute Developmental The	NSC: 729789 / 1		1.		
	Mean Graphs	Report Date: January 15, 2004		Test Date: December 8, 2003		
pel/Cell Line	Log., 6150 6150	Log ₁₀ TGI	IGI	Log ₁₀ LC50	LCSO	
ulenia		2	4	> -4.00		
CCRF-CEM	.718	-4.00	1	> -4.00		
HL-60(TB)	-4 65	> -4 00 -4 06		> -4.00		
K-562	-4.56	-400 > 400	-	> -4.00	1	
MOLT-4	-435	> 400		> -4.00		
RPMI-5226	442	-401		> 400		
SR	.1 20	78.91				
e-Smull Cell Lung Cuncer	the second	> -4.00	-	> -4.00		
ASIN ATCC	437	-4.39		> -4 00		
EKVX	410	> -4.00	-	> -4 00		
HOP 9:	× -400	> -4.00	-	> -4 00		
NC1-H226	44	-551		1.		
NCI HITEM	-6 50 -4 45	> -4.00	1	> -4.00		
NC1-H460	45	-411	1	> -4 00		
NCI-HS22						
lan Cuncer Iron o his	47	432		> 400	1	
COLO 305	166	-4 25		> 400		
HCT-15	474	-4 05	1	> 400 > 400		
KM12 SW-600	459	-4 25		> 400		
5 M 1020 5 Canat				> -400		
51-268	-151	-4 29		-401		
54-205 54-205	474	-437	1	-4 11	,	
58-270 58-519	-265	-4 38	1	> -100		
51-574 5NB-19	46	-4 34	- S - L	-4.08		
SNB-75	41	-4 39		> 400		
1,251	42	-4 35	in the second	, -w		
lunomu	and a state of the			4.26	*	
LOXIMUI	4"	4 52	Γ	-4 07		
M14	-451	-4 39 -4 32		-4 00		
SK MEL 1	-16 ¹	4.9		-114		
SK-MEL 5	1'1		1	-4 05		
LACC-251	470	-4 38 -4 42		-4 03		
140042	- 81	44;				
sunun Cunter		3 -100	-	> -4.00		
ICROVI	61	141		-4.06		
01(183	- 183	412	4	→ -100		
OVC4R-4	-161	> -100	-	> -4 00		
OVCAR-5	49	4 26		> -4.00		
OVCAR-8	-4 65	> -4.00	H	> -4 00		
SK-01-3	-4 58	·				
ienal Cancer		44)		-411		
-\$6-0	411	> -4.00	-	> 4.00		
ACHN	492	-4.39		> -4 00		
CAKI-1	472	-433	· · · ·	> -4.00		
RXF395	449	-4.02		s -4.00		
SNI2C	> -100	> -4.00	5	> -4.00		
TX-10 UO-31		> -4 00	-	> -4 00		
LO-31 hostate Cancer						
PC-3	-1.09	> 4 00	2	> 400 > 400		
DU-145	-140	> -4.00	1	> 400		
Breast Cancer				- 425	-	
MCFT	< -800	-6.21	-	-4 05		
MDA-MB-23UATCC	-4 89	-4.47 -4.19	Γ	> -4.00		
HS 578T	-154	-4.19 -4.47	j.	-4.17		
MDA-MB-435	-477	-4.47 -4.01	-	> -4.00		
BT-549	44	-4 VI				
		425		-4.03		2
MG_MID	475	1.96	-	- 0.23		
Delta	325	2.21	No. of Concession, Name	0.26	F	1. 1
Range	400		1_1_		+3 +2 +1 0	4 4
	+3 +2 +1 0 1	4 4	+2 +1 0	-2 -3	+3 +2 +1 0	4 4
			1			

Fig.3. Compound 2b showed higher activity than standard against the following cell line CNS and L. LogGI50-7.16 and -6.6, respectively.

Egypt. J. Chem. 59, No. 6 (2016)

Experiment

Experimental procedure

The structure of all the synthesized compounds are confirmed by various spectral studies. All melting points are uncorrected and determined by the open capillary method using Gallen Kamp melting point apparatus. Microanalysis were carried out by the Micro Analytical unit at Cairo University. IR spectra KBr disk were recorded on FTIR-300E Jasco spectro- photometer. ¹HNMR spectra were recorded on a Varian EM 200 MHz using (TMS as internal reference). Mass spectra were taken on Cairo University GC MS-QP/1000 EX(Shimadzu). All the results were in an acceptable range. Compounds 1a-c were synthesized according to the reported method⁽²⁵⁾.

General method for the synthesis of compounds (2a-c)

A mixture of appropriate 2-(4-aminophenyl) benzothiazol, benzoxazol, benzimidazole 1a-c (0.01mol), potassium thiocyanate (0.01 mol) and bromine (0.01mol) in glacial acetic acid (40ml) was stirred for 3 hr at 0^{0} C then the reaction was allowed to cool to room temp. and poured into water. The precipitate was collected and washed several times with water and recrystallized from ethanol to give 2a-c.

4-(benzo[d]thiazol-2-yl)-2-thiocyanatobenzenamine (2a)

Yellow solid, (80% yield), m.p. 88-90 °C; IR (KBr) v_{max} 3449,3410 (NH₂),3053(aromaticC-H), 2212 (CN), 1600, 1575, 1445 (CH-aromatic) cm⁻¹; ¹H NMR (DMSO-*d*₆) δ : 3.56 (s, 2H, NH₂), 6.36 (s,1H, aromatic-H6), 7.3-8.12 (m, 6H, ArH's); Anal. Calcd. for C₁₄H₉N₃S₂ (283.37): C, 59.34; H, 3.20. Found: C, 59.04; H, 3.53%.

4-(benzo[d]oxazol-2-yl)-2-thiocyanatobenzenamine (2b)

White solid, (65% yield), mp 129-130 °C; IR (KBr) v_{max} 3443, 3400 (NH₂), 3067(aromatic-CH) ,2155 (CN), 1600 , 1575, 1445 (CH-aromatic) cm⁻¹; ¹H NMR (DMSO- d_6) δ :5.6(s,2H,NH₂),6.36(s,1H,aromatic-H5),7.01-7-15(m,2H,ArH),7.26-7.20(m,4H,ArH); MS; m/z (%) 267 (M⁺,100) , 269 (M⁺², 7.7) , (209, 1.3) , (119, 1.6), (93, 2.0) Anal. Calcd. for C₁₄H₉N₃OS (267.31) C, 62.91; H, 3.39; Found: C, 59.04; H, 3.53%.

4-(1H-benzo[d]imidazol-2-yl)-2-thiocyanatobenzenamine (2c)

Yellow solid, (68% yield), mp 213-215°C; IR (KBr) v_{max} 3422,3410 (NH₂), 3321 (NH),3174(aromatic- CH), 2218 (CN), 1600, 1575, 1445 (CH-aromatic) cm⁻¹; ¹H NMR (DMSO-*d*₆) δ : 4.3 (s,2H,NH₂), 6.5-7.2(m, 3H, ArH), 7.25-7.50 (m, 4H, benzimidazol-H), 10.73(s,1H,NH) ; Anal. Calcd. for C₁₄H₁₀N₄S (266.32): C, 63.14; H, 3.78; Found: C, 63.44; H, 3.53%.

General method for synthesis of compounds (3a-c).

A solution of 2a-c (0.01 mol) in ethyl alcohol (50 ml) and sodium sulphide (0.01mol) in (20 ml) water was heated on water bath for one hour, then allowed

to cool at room temperature, and poured into water, acidified with acetic acid. The precipitate was collected and washed several times with water then with ether and re-crystallized from ethyl alcohol to give 3a-c.

2-amino-5-(benzo [d] thiazol-2-yl) benzenethiol (3a)

Yellow solid, (50% yield), mp 283-285 °C; IR (KBr) v_{max} 3366 (NH₂), 3053(aromatic-CH) ,2368 (SH), 1600 , 1575, 1445 (CH-aromatic) cm⁻¹; ¹H NMR (DMSO- d_6) δ :2.5(s,1H,SH),5.20(s, 2H, NH₂), 6.50 (s,1H, aromatic-H5), 7.40-7.48 (m, 6H, Ar-H); Anal. Calcd. for C₁₃H₁₀N₂S₂ (258.03): C, 60.43; H, 3.90. Found: C, 60.75; H, 3.55.%.

2-amino-5-(benzo[d]oxazol-2-yl) benzenethiol(3b)

Yellow solid, (55% yield), mp 283-285 °C; IR (KBr) v_{max} 3326 (NH₂),3174(aromatic-CH), 2212 (SH) cm⁻¹; ¹H NMR (DMSO- d_6) δ : 3.0(s,1H,SH),6.41 (d, 2H, NH₂), 6.44 (s,1H, aromatic-H5), 6.95-7.95 (m, 6H, Ar-H); Anal. Calcd. for C₁₃H₁₀N₂OS (242.05): C, 64.44; H, 4.16 Found: C, 64.75; H,4.74%.

2-amino-5-(1H-benzo[d]imidazol-2-yl)benzenethiol(3c)

White solid, (50% yield), mp 172-175 °C; IR (KBr) v_{max} 3316 (NH₂),3049(aromatic-CH), 2216 (SH), 1600, 1575, 1445 (CH-aromatic) cm⁻¹; ¹H NMR (DMSO-*d*₆) δ 2.8(s,1H,SH),5.91(s, 2H, NH₂), 6.68 (s,1H, aromatic-H5), 7.40-7.48 (m, 6H, Ar-H),10.73(s,1H,NH); Anal. Calcd. for C₁₃H₁₁N₃S (241.07): C, 64.70; H, 4.59; Found: C, 65.02; H, 4.29%.

General method for synthesis of (4a,b)

A mixture of 1a ,b (0.01 mol), potassium thiocyanate (0.01 mol) and bromine (0.01) in glacial acetic acid (40 ml) was stirred at room temperature for 21 hr, then poured into water, the precipitate was collected and washed several times with water then with ether and recrystallized from ethanol to give 4a,b.

6-(benzo[d]thiazol-2-yl)benzo[d]thiazol-2-amine(4a)

Yellow solid, (65% yield), m.p. 199-200 °C; IR (KBr) v_{max} 3366 (NH₂),3067(aromatic-CH) 1600, 1575, 1445 (CH-aromatic) cm⁻¹; ¹HNMR (DMSO-*d*₆) δ :5.91(s, 2H, NH₂), 7.48(m,6H,Ar-H),8.29(d,1H,aromatic-H5); MS: m/z's 283(M⁺,100%), 284(M⁺¹,18.6%),285(M⁺²,10.0%),(267,1.9%); Anal. Calcd. for C₁₄H₉N₃S₂ (283.37.37): C, 59.34; H, 3.20. Found: C, 60.75; H, 3.55%.

6-(benzo[d]oxazol-2-yl)benzo[d]thiazol-2-amine(4b)

Yellow solid, (60% yield), m.p. 209-210°C; IR (KBr) cm⁻¹; 3366 (NH₂), 3067(aromatic-CH), 1575(aromatic ring); ¹H NMR(DMSO-d6) δ : 6.4 (s, 2H, NH₂), 7.13-8.30 (m, 7H, ArH),8.30(d,1H,aromatic-H-5). Ms:m/ z's (M⁺, 100%), 268(M⁺¹, 14.1%), (192, 15.8%), (118, 4.5%), (92, 11.3); Anal.

Calculated for $C_{14}H_9N_3OS$ (267.31) : C,62.92; H,3.40. Found: C,62.93; H,3.38 %.

General method for compounds of 5a,b

A mixture of 3a,b (0.01 mol) and ethyl cyanoacetate (0.015 mol) was heated at 130-140 0 C in dimethylformamide (10ml) for 4 hr, the reaction mixture was then 1 cooled to room temperature and ether (30ml) was added. the solid precipitate was collected and washed several times with water and recrystallized from a suitable solvent to give 5a,b.

2-(6-(benzo[d]thiazol-2-yl)-2,3-dihydrobenzo[d]thiazol-2-yl) acetonitrile(5a)

Yellow solid (71% yield) m.p. 147-150°C IR (KBr) cm⁻¹;3067(aromatic-CH), 2368(CN), 1600, 1455(CH-aromatic); ¹H NMR (DMSO-d6) δ :4.32 (d, 2H, CH₂), 6.39-8.23 (m, 7H, ArH) . Anal. Calculated for C₁₆H₉N₃S₂ (307.39) :C,62.56, H,2.94. Found: C, 62.56; H,2.94.%

2-(6-(benzo[d]oxazol-2-yl)benzo[d]thiazol-2-yl)acetonitrile(5b)

Yellow solid, (50% yield) m.p.290-292°C; IR (KBr) cm⁻¹ :3053(aromatic-CH),2368 (CN), 1600, 1455(aromatic ring system); ¹H NMR; δ :4.00(s, 2H, CH₂), 7.5-7.7(m, 7H, ArH), Anal. Calculated For C₁₆H₉N₃OS(291.33) :C,65.96 ;H,3.11 .Found:C,65.98; H,3.09 %.

General method for synthesis of compounds 6a,b

To a cold solution 1a,b (0.03 mol) in concentrated hydrochloric acid (7.98 ml), diluted with 30 ml water with stirring, was added a solution of sodium nitrite (0.02 mol) dissolved in (80 ml) of water maintaining the temperature below 5^{0} C.The mixture was stirred for 30 min then added portion wise to a solution of copper (I) cyanide (0.26mol) with stirring at 60- 70^{0} C for 15 min, then poured into water. The precipitate that formed was filtered and washed with water and re-crystallized from ethanol to give 6a,b.

4-(benzo[d]thiazol-2-yl)benzonitrile(6a)

Orang solid, (50% yield), m.p. 119-220°C; IR (KBr) cm⁻¹; 3053(aromatic-CH), 2230 (CN); ¹H NMR ; δ =7.57-8.23 ppm (m, 8H, ArH) ; Anal. Calculated For C₁₄H₈N₂S (236.29): C, 71.16; H, 3.41. Found: C, 71.45; H, 3.11% .

4-(*benzo*[*d*]*oxazo*l-2-*y*l)*benzonitrile*(6*b*)

Yellow solid (60% yield), m.p. 223-225°C; IR (KBr) cm⁻¹, 3029 (aromatic-CH), 2250 (CN); 1H NMR δ :7.75-8.23 ppm (m, 8H, ArH);. MS; m/z (%) 221 (M⁺, 100%), , (192, 15%), (118, 5%), (92, 11%), (64, 53%). Anal. Calculated For C₁₄H₈N₂O (220.06): C, 73.50; H, 4.10, Found: C, 73.81; H, 4.61%.

General method for synthesis of compounds 7 a and b

A mixture of 6 a,c (0.01 mol) and thioglycolic acid (0.01 mol) in 20ml glacial acetic acid was refluxed for 5 hr, allowed the reaction mixture to cool then

poured into water. The precipitate was collected and washed several times with water and re-crystallized from ethanol to give 7a,c.

2-(4-(benzo[d]thiazol-2-yl) phenyl) thiazol-4(5H)-one (7a)

Orang solid, (65% yield), m.p 128-130°C; IR (KBr) cm⁻¹: 3045 (CH-aromatic), 1645 (C=O); ¹HNMR (DMSO- d_6) δ : 3.81 (s, 2H, CH₂), 7.6-8.4 (m, 8H, aromatic protons). Anal. Calculated For C₁₆H₁₀N₂OS₂: (310.02), C,61.91; H, 3.25. Found: C,62.14; H,2.90%.

2-(4-(benzo[d]oxazol-2-yl) phenyl) thiazol-4(5H)-one (7b)

Yellow solid, (60% yield), m.p 278-280°C; IR (KBr) cm⁻¹:3225(NH), 3045 (CH aromatic), 1645(C=O); ¹H NMR(DMSO-d6) δ =3.98(s, 2H, CH2), 7.60-8.4ppm (m, 8H, aromatic protons Anal. Calculated for C₁₆H₁₀N₂O₂S(294.33):C,65.29;H,3.42.Found:C,65.3;H,3.44%.

General method for synthesis of componds of 8a and b

A mixture of 4-(1,3-benzoazol-2-yl) benzonitrile 6a,b (0.006 mol) sodium azide (0.007 mol) and ammonium chloride (0.007 mol) dissolved in dimethylformamide, was refluxed in an oil bath at $120-130^{\circ}$ C for about 24 hr, then cooled, poured into water and the precipitate was collected and recrystallized from dimethylformamide to give 8a,b.

2-(4-(1H-tetrazol-5-yl) phenyl)benzo[d]thiazole(8a)

Orang solid, (60% yield), m.p. 293-295°C; IR (KBr) cm⁻¹; 3193, 3064(NH),3049(aromatic-CH),1332-1115(C-N), 1108, 1138 (C=H- aromatic); ¹HNMR; δ =7.54-8.21 (m, 8H, Ar-H), 8.52 (s, 1H, NH). Anal. Calculated For C₁₄H₉ N₅S (279.32): C, 60.20; H, 3.25. Found: C, 60.50; H, 3.02%.

2-(4-(1H-tetrazol-5-yl)phenyl)benzo[d]oxazole(8b)

Orang solid, (65% yield), m.p. 297-299°C; IR (KBr) cm⁻¹: 3193 (NH), 3067(aromatic-CH),13423-1032(C-N)1108,1138(C=H-Aromatic); H^1NMR ; δ =7.54-8.12 (m, 8H, Ar-H), 4.3 (s, 1H, NH) ; MS m/z (%) Anal. Calcd. for C₁₄H₉N₅O (263.08): C, 63.87; H, 3.45. Found: C, 64.18; H, 3.14%.

General method for synthesis of 9a and b

A solution of 2-(4-(1H-tetrazol-5-yl)phenyl)benzo[d]X hydrochloride 8a,b (0.01mol) and acetic anhydride (0.5 mol) was refluxed at 150^{0} in an oil bath for 3 hr, then cooled and poured into water the precipitate was collected and recrystallized from ethanol to give 9a,b.

2-(4-(5-methyl-1, 3, 4-oxadiazol-2-yl) phenyl) benzo[d]thiazole (9a)

Orang solid, (75% yield), m.p. 135-136 °C; IR (KBr) cm⁻¹, 3053(aromatic-C-H);¹HNMR; $\delta = 3.5$ (s, 3H, CH₃), 7.3-8.5 (m, 8H, ArH). MS m/z (%), M⁺(293,100%), M⁺¹(294,10.8%), M⁺²(295,1.4%), Anal. Calculated For C₁₆H₁₁N₃OS (293.34) : C, 65.51; H,3.78. Found: C, 65.53; H, 3.88%.

Egypt. J. Chem. 59, No. 6 (2016)

2-(4-(5-methyl-1, 3, 4-oxadiazol-2-yl) phenyl) benzo[d]oxazole (9b)

Orang solid, (75% yield), m.p 294-295 °C; IR (KBr) cm⁻¹, 3067(aromatic-CH);¹HNMR; δ = 2.9 (s, 3H, CH₃), 7.3-8.5 (m, 8H, ArH). MS m/z (%),M(277,100%),M⁺¹(278,1.9%) ,Anal.Calculated For C₁₆H₁₁N₃O₂ (277.28): C, 69.31; H, 4.00. Found: C, 69.32; H, 3.98 %.

General method for synthesis of 10 b and c

A solution of (1b, c) (0.2mol), triethylorthoformate (0.2mol) and 4-methyl pyrazolone, (0.2 mol) in dimethylformamide in presence of triethylamine were heated under reflux in an oil bath at 140° C for about 2.5 hr. The alcohol was permitted to distill off from the reaction mixture and the solid residue was cooled and treated with petroleum ether (40-60)^oC to give 10b,c.

4-((4-(benzo[d]oxazol-2-yl)phenylamino)methylene)-3-methyl-1H-pyrazol-5(4H)- one (10b)

White solid (75% yield), m.p. 278-280 °C; IR (KBr) cm⁻¹, 3265 (NH),3050(Ar-H), 1648.6 (CO), ¹H NMR; $\delta = 3.4$ (s, 3H, CH₃), 6.0 (s, 1H, C=H), 6.5 (s, 1H, NH-CH), 6.52-7.26 (m, 8H,ArH) 8.5 (s, 1H, NH) D₂O exchangeable. MS m/z(%)Anal. Calculated For C₁₈H₁₄N₄O₂ (318.33): C, 67.91; H, 4.43; Found: C, 67.80; H, 4.40.%

4-((4-(benzo[d]Imidazol-2-yl)phenylamino)methylene)-3-methyl-1H-pyrazol-5(4H)-one(10c).

White solid, (70% yield), m.p. 258-260°C; IR (KBr) cm⁻¹: 3215(NH), 3040(aromaticC-H),1700 (CO), ¹H NMR; $\delta = 2.9$ (s, 3H, CH₃), 5.86 (d, 1H, =CH). 6.31 (d, 1H, NH) D₂O exchangeable, 6.7-7.8 (m, 8H, ArH+1H,NH,D₂O exchangeable), 8.1 (s, 1H, NH)D₂O exchangeable , Anal .Calculated For C₁₈H₁₅N₅O(317.34): C, 68.13; H, 4.76; Found: C, 68.14; H, 4.72.% .

General method for synthesis of 11a-d.

A solution of the appropriate compounds 1a-c (0.2 mol), triethyl orthoformate (0.2 mol) and active methylene compounds (0.2 mol) in dimethylformamide was heated under reflux for 2.5 hr, The alcohol was permitted to distil off from the reaction mixture. The solid formed was recrystallized from petroleum ether (60-80 0 C) to give 11a-d.

2-((4-(benzo[d]thiazol-2-yl)phenylamino)methylene)malononitrile(11a)

Brown solid, (65 % yield), m.p 296°-299°C; IR(KBr) cm⁻¹, 3215 (NH),3067(aromatic-CH), 2220(CN). ¹H NMR; δ = 4.09 (s, 1H, NH), 6.8 (s, 1H,C=H), 7.30-7.70. (m, 8H, ArH) .Anal. Calculated For C₁₇H₁₀N₄S (302.53): C, 67.53; H, 3.33;N,18.53. Found: C, 67.45; H,3.1% .

Ethyl 3-(4-(benzo[d]thiazol-2-yl)phenylamino)-2-cyanoacrylate(11b)

Black solid, (50 % yield), m.p 159-160 °C; IR(KBr) cm⁻¹ 3122(NH), 3090(aromatic-CH),2120(CN),1746(COO),1648.6 (CO); ¹H NMR; $\delta = 2.36$ (t, 3H, CH₃), 3.80 (q, 2H, CH₂), 7.12 (s, 1H ethylene), 6.52-8.23 (m, 8H, ArH),

11.38 (s, 1H, NH)D_2O exchangeable. Anal. Calculated For $C_{19}H_{15}N_3O_2S$ (349.41): C, 65,31; H, 4.33 Found: C, 65.29; H, 4.28% .

2 - (4-(1H-benzo[d]imidazol-2-yl)phenylamino) methylene) malononitrile (11c)

Brown solid, (65% yield), m.p. 210-212 °C; IR (KBr) cm⁻¹: 3058, (NH),3174(aromatic-CH),),2200(CN) ,1648.6 (CO); ¹HNMR; δ = 4.09 (s, 1H, NH), 5.8 (s, 1H, benzimidazole-H), 7.7 (s, 1H, C=H), 7.30-7.70 (m, 8H, ArH); MS: m/z % 285(M⁺, 100), 259 (15.4), 234 (4.8), 208 (1.3), 181 (3.3), 117 (1.3), 90 (9.2), 63 (28.6). Anal .Calculated For C₁₇H₁₁N₅ (285.3): C, 71.57; H, 3.89; Found : C, 71.61; H, 4.00%.

Ethyl-2-((4-(1H-benzo[d]imidazol-2-yl)phenylamino)methylene)-3-oxobutanoate(11d)

Orang solid, (75% yield); m.p. 280-285 °C; IR (KBr) cm⁻¹: 3058, (NH),3000(aromatic-CH), 1648 (CO); ¹HNMR; δ = 1.31 (t, 3H, CH₃), 2.0 (s, 3H,CH₃), 4.2 (q, 2H, CH₂), 5.0 (s, 1H, NH)D₂O exchangeable, 6.49-7.21 (m, 4H, ArH), 7.12(s,1H,C=H),7.26-7.70 (m, 4H, ArH), 10.7 (s, 1H, NH)D₂O exchangeable. Anal. Calculated for C₂₀H₁₉N₃O₃ (349.38): C, 68.75; H, 5.48 Found: C, 68.81; H, 5.41%

General method for synthesis of 12a-e

A solution of 1a-c (0.2 mol) ,triethylorthoformate (0.2 mol) and aromatic amine compounds (0.2 mol) in dimethylformamide were heated under reflux for about two and half hours the alcohol was permitted to distal off from the reaction mixture. The solution solidified and re-crystallized from petroleum ether 60-80 ^oC to give 12a-e.

N-(4-(benzo[d]thiazol-2-yl)phenyl)-N'-(4-chlorophenyl)formamidine 12a.

Black solid, (60 % yield), m.p.96-99°C; IR(KBr) cm⁻¹; 3194(NH),3050(aromatic-CH) 1562(C=N),835(C-CL); ¹HNMR; δ = 4.8 (s, 1H, NH), 6.4-7.2 (m, 8H, ArH),7.5(s,1H,methylene), 7.7-8.3 (m, 4H, ArH), . Anal. Calculated for C₂₀H₁₄ ClN₃S(363.86): C, 66.02 ; H, 3.88 . Found: C, 66.06 ; H, 4.02% (-N-(4-(benzo[d]oxazol-2-yl)phenyl)-N'-(4chlorophenyl)formamidine 12b. Orang Solid, (65 % yield), m.p.220-223 °C; IR (KBr) cm⁻¹, 3057 (NH),3050(aromatic-CH), 1602 (C=N),830(C-CL); ¹HNMR; δ =4.3 (s, 1H, NH), 6.5-7.2 (m,8H, ArH's), 7.3-7.4 (m, 4H, ArH) 7.80 (s, 1H, CH).Anal. Calculated for C₂₀H₁₄ClN₃O(347.8): C, 69.07; H, 4.06. Found: C, 69.05; H, 4.03%.

N-(4-(1H-benzo[d]imidazol-2-yl)phenyl)-N'-(4-chlorophenyl)formamidine 12c

Orang solid, (70 % yield), m.p. 110-115° C; IR (KBr) cm⁻¹, 3194, 3057 (NH), 1602 (CN),789(C-Cl); ¹HNMR δ =5.59 (s, 1H, imidazole-H), 6.64-7.5(q, 4H, phenyl protons),7.50(s,1H,CH=N),7.75-8.1(m,8H, ArH) and 12.83

Egypt. J. Chem. 59, No. 6 (2016)

(d, 1H, NH)D₂O. Anal. Calculated for $C_{20}H_{15}ClN_4(346.81)$: C, 69.26; H, 4.32. Found: C, 69.27; H, 4.31%.

N-(4-(1H-benzo[d]imidazol-2-yl)phenyl)-N'-m-tolylformamidine 12d.

Red solid, (50 % yield), m.p.103-105°C; IR: 3194, 3057 (NH), 1602 (C=N), ¹HNMR; δ = 3.4 (s, 3H, CH₃), 5.59 (s, 1H, NH), 6.64-7.5 (q, 4H, ArH's), 7.75-8.1 (m, 8H, Ar-H's), 10.37 (d, 1H,CH), 12.83 (d, 1H, NH)D₂O exchangeable. Anal. Calculated for C₂₁H₁₈N₄(326.39) :C, 77.30; H, 5.52. Found: C, 77.29; H, 5.51.%

N-(4-(benzo[d]thiazol-2-yl)phenyl)-N'-m-tolylformamidine12e

Yellow solid, (50 % yield), m.p.200-210 °C ; IR: 3194, 3057 (NH), 1602 (C=N), ¹HNMR, δ = 3.2 (s, 3H, CH₃), 6.68 (d, 1H, CH), 7.5-7.7 (q, 4H, ArH), 8.01-8.25 (m, 8H, ArH), 8.22 (d, 1H, NH)D₂O exchangeable. Anal. Calculated for C₂₁H₁₇N₃S(343.44) :C, 73.44; H, 4.96. Found: C, 73.46; H, 4.95.%

Conclusion

The synthesis of new 2-(4aminophenyl) benzothiazole/ benzoxazole/ benzimidazole heterocyclic ring systems was accomplished through simple routes and their antitumor activity have been investigated and reported , in this study.

Pharmacological evaluation of compounds 2-12 against nine cell lines revealed that these compounds possess high or moderate anti-tumor activities .

From the above antitumor screening results some structure activity relationships can be suggested .The presence of pyrazole moiety as in compound 10c named -4-((4-(benzo[d]Imidazol-2-yl)phenylamino)methylene)-3-methyl-1H-pyrazol-5(4H)-one enhance the cytotoxic activity.

Also, the introduction of thiocyanate in benzenamine moiety as in compound 2b named 4-(benzo[d]oxazol-2-yl)-2-thiocyanatobenzenamine exhibited strong antitumor activity against various cancer diseases.

References

- 1. Shirini, F., Mamaghani, M. and Seddighi, M., Catalyst Res. Chem. Intermed. 41, 5611–5619 DOI 10.1007/s11164-014-1685-7 (2015).
- Mortimer, C.G., Wells, G. and Crochard J.P., et al. J. Med. Chem. 49,179– 85(2006).
- 3. Khan, M., Imran, S. and Iqbal Choudhary, M., European Journal of Medicinal Chemistry, 92, 387-400(2015).
- Fazal, R., Samreen, Muhammad, T., Syed, M.S., Shahnaz, P., Momin, K., Alam, M.T., Mohammed, K. K. and Choudhary, I., *Journal of the Chemical Society of Pakistan*, 37 (1), 157-161(2015).

Elham Ezz El-Arab et al.

- 5. Shi, D.F., Bradshaw, T.D. and Wrigley, S. et al., J. Med. Chem. 39, 3375-84(1996)
- Hu ,W.P. Chen, Y. K. and Liao, C.C. et al., Bioorg. Med. Chem. 18, 6197– 207(2010).
- 7. Choi, S.J., Park, H.J and Lee, S.K et al., Bioorg. Med. Chem.14, 1229–35(2006).
- 8. Novak, M. and Chakraborty, M., J. Phys. Org. Chem. 24, 960-8(2011).
- 9. Tasler, S. Mu'ller, O. and Wieber, T. et al., Bioorg. Med. Chem. Lett. 19, 1349-56(2009).
- Tzanopoulou , S., Pirmettis ,I.C. and Patsis, G. G. et al., J. Med. Chem. 49, 5408– 10(2006).
- 11. Hutchinson, Bradshaw ,T.D. and Matthews, C.S. et al., Bioorg. Med. Chem. Lett. 13, 471–4(2003).
- 12. Bradshaw, T.D., Steven, M.F.G and Westwell, A.D., Current Medicinal Chemistry, 8, 203-210(2001).
- 13. Bradshaw, T.D., Wrigley, S. and Shi, D.F. *et al.*, *Brit. J. Cancer*, **77**,745–52(1998).
- O'Brie, S.E., Browne, H.L., Bradshaw, T.D. and Westwell, A.D., Org. Biomol. Chem. 1,493-497(2003).
- 15. Manal, M.K., Sameeha, M.A. Abelegwad, M.A. Abd el Bakky, M.S. and E.A.Fatma, *Der Pharma Chemica*,8(1), 117-123(2016).
- 16. Soni, N. Soni, N. and Gupta, P., Der Pharma Chemica,, 8(4),77-82,(2016).
- 17. Yurttas, L. and Tay, F.D., J. Enzyme Inhib. Med. Chem. 30(3), 458-65(2015).
- Vuong, Q., Van, Bednarikova, Z. and Antosova, A., J. Med. Chem. Commun. 6, 810(2015).
- 19. Kova, J., Hamul'aková, S., Fedoročko, P., Kuča, K. and Kožurková, M., Eur. J. Pharm. Sci. 76, 192(2015).
- L. Y.Funda Tay and S. Demirayak, Journal of Enzyme Inhibition and Medicinal Chemistry, DOI: 10.3109/14756366.2014.945168(2014).
- Singh, M., Singh, S.K., Gangwar, M. G., Singh, S., Med. Chem. Res. 25, 263-282(2016).
- 22. Bradshaw, T.D. and Westwell, A.D., Curr. Med. Chem, 11, 1241-53(2004).
- 23. Moharram, H.H., AbedFattah, A. and Manhey, F.M., *Egypt. J. Chem.* 26, 261-263(1983).
- 24. Moharram, H.H., Arch. Pharm. Res. 13(1),14(1990).

Egypt. J. Chem. 59, No. 6 (2016)

- 25. Hein, D.W., Alheim, R.J. and Leavitt, J.J., Am. Chem. Soc. 79(2), 427-429(1957).
- 26. Jursic, B.S. and Zdravkovskif, Z., Synthetic Communications, 24(11), (1994).
- 27. **Boyd, M.R.,** Status of the NCI preclinical antitumor drug discovery screen. In: *"Cancer: Principles and Practice of Oncology Updates"* DeVita Jr, V.T., Hellman, S., Rosenberg, S.A. (Ed), pp.1–12, Vol. 3, No. 10. Philadelphia: JPLippincott (1989).
- Weinstein, J.N., Myers, T.G., Oconnor, P.M., Friend, S.H., Fornace, A.J., Kohn, K.W., Fojo, T., Bates, S.E., Rubinstein, L.V., Anderson, N.L., Buolamwini, J.K., VanOsdol, W.W., Monks, A.P., Scudiero, D.A., Sausville, E.A. Zaharevitz, D.W. Bunow, B., Wittes, R.E and Paull, K.D. Science, 275,343(1997).
- Marks, A., Scudiero, D. and Kehan, P.S. *et al.*, Feasibility of high Flux Anti-Cancer Drug .Screen using a Diverse Panel of cultured Human Tumor cell lines. *J. Nat. Caner Inst.* 83,757(1991).

(Received 16/10/2016; accepted 29/11/2016)

Egypt. J. Chem. 59, No.6 (2016)

تشييد وتقييم الفاعلية المضادة للاورام لمركبات جديدة من مشتقات ٢ (٤ - امينوفينيل) بينزوثيازول/اوكسازول/ايميدازول

الهام محمد عز العرب' ، أحمد ابراهيم السيد ابراهيم' ، محاسن سعد أمين' و حسيني حامد محرم ' 'قسم الكيمياء- الهيئة القومية للرقابة والبحوث الدوائية – االجيزه و ' قسم الكيمياء – كلية العلوم – جامعة بنها – بنها – مصر.

قد تم تشييد مركبات متعددة من ٢-(٤-أمينو فينيل) بينزو ثيازول وكذلك مركبات الشبيهة التركيب الجزيئي والتي مرتبطة بمجموعات مثل الثيوسينات وثايول في موقع ٣ من الحلقة .

وقد تم تشييد مركبات مدموجة الحلقات البنزوثايزول ومركباتها المتشابهة التركيب الجزيئي وتحتوى على الثيازولونز وتيترازولوا والاكسيدايزول.

وقد تم تقييم واختبار تلك المركبات الجديدة من حيث فاعليها ضد السرطان وقد أظهرت النتائج تاثيرات متفائلة ضد الخلايا السرطانية.