Synthesis, Reactions and Characterization of 4,4'-Benzene-1,4-diylbis (5-Acetyl-6-methyl-2-thioxo -1,2-dihydropyridine-3-carbonitrile)

F.A. Attaby[#], **M.M. Said^{*}**, and Sh. M. Abu Bakr^{**} Chemistry Department, Faculty of Science, Cairo University, Giza 12613, ^{*}Organometallic and Organometaloid Chemistry,

and ^{**}Chemistry of Natural and Microbial Products, National Research Centre, Giza, Egypt.

B ENZENE-1,4-dicarbaldehyde (1) reacted with 2-cyanoethanethioamide (2) to give 3,3'-benzene-1,4-diylbis(2-cyanoprop-2enethioamide) (3) which in turn, reacted with pentane-2,4-dione (4) to afford the corresponding 4,4'-benzene-1,4-diylbis(5-acetyl-6-methyl-2thioxo-1,2-dihydropyridine-3-carbonitrile)(5). The synthetic potentiality of compound 5 was investigated in the present study via its reaction with several reagents to afford newly synthesized 4,4'-(1,4phenylene)-bis (5-acetyl-3-amino-6-methylthieno [2,3-b] pyridines (8a-h). Structures of all newly synthesized heterocyclic compounds in the present study were confirmed by considering the data of IR, ¹H NMR, mass spectra as well as that of elemental analyses.

Keywords: Bis(2-cyanoprop-2-enethioamide), Pentane-2,4-dione, Bis (5-acetyl-6-methyl -2 -thioxo-1, 2- dihydropyridine-3 carbonitrile), Bis(5-acetyl-6-methyl-2-alkylthiopyridine-3carbo-nitrile), and Bis (5-acetyl-3-amino-6-methylthieno [2,3-b] pyridine.

Recently, bis(compounds) have received great attention⁽¹⁻³⁾ not only for being model compounds for main chain polymers⁽⁴⁻⁹⁾ but also, because many biologically active natural and synthetic products have molecular symmetry⁽¹⁰⁾. 2-Thioxopyridine-3-carbonitriles were reported to have antiviral activity ⁽¹¹⁾ as well as thieno[2,3-b] pyridines which were reported to have antimicrobial ⁽¹²⁾antiviral ⁽¹¹⁻¹³⁾ and anti-inflammatory⁽¹⁴⁾ activities. In view of these reports and as a conjunction to our previous work⁽¹⁵⁻²²⁾, we report the synthesis of the title compounds that are required for several chemical transformations as well as for medicinal chemistry programs.

[#]Corresponding author:

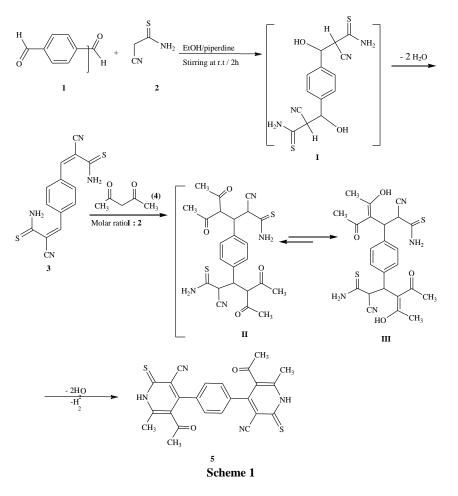
E-mail: fattaby@gmail.com and fattaby@sci.cu.edu.eg

Results and Discussion

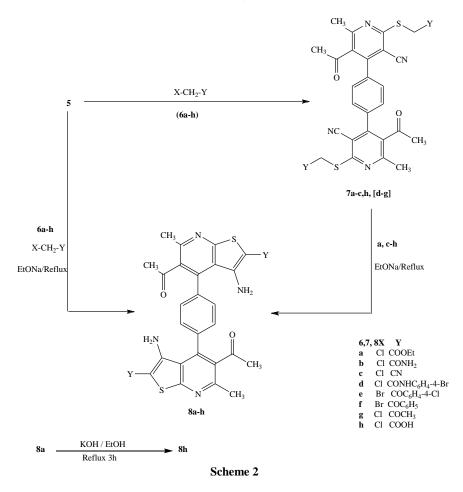
It has been found that benzene-1,4-dicarbaldehyde (1) reacted with 2-cyanoethanethioamide (2) in absolute ethanol (≈ 50 ml) containing the catalytic amount of piperidine (≈ 0.5 ml) in molar ratio 1 : 2 under stirring at room temperature for 30 min to obtain 3,3'-benzene-1,4-diylbis(2-cyanoprop-2enethioamide) (3). The IR (cm⁻¹) spectrum of this reaction product showed the peaks of NH₂ (3343.8, 3295.2) and CN (2226.2) groups. (*cf.* Exp. Part). Compound 3 reacted with pentane-2,4-dione (4) in absolute ethanol (≈ 50 ml) containing the catalytic amount of piperidine (≈ 0.5 ml) under reflux for 5 hr in molar ratio 1 : 2 to afford 4,4'-benzene-1,4-diylbis(5-acetyl-6-methyl-2-thioxo-1,2dihydropyridine-3-carbonitrile) (5). The IR (cm⁻¹) spectrum of the reaction product showed peaks at 3164.1 (NH), 3058.8 (aromatic-CH) and 2228.4 (CN) and its MS (m/z) gave the parent peak at 459 [M+H]⁺, (which corresponding to the molecular weight of the assigned structure). Moreover, several fragments at given m/z values showed and represent further establishment for compound 5 structure (*cf.* Exp. Part and Scheme 1).

The electrophilic substitution reaction of compound 5 was investigated via its reactions with several active halogen-containing compounds (6a-h). Thus it was found that, compound 5 reacted with ethyl chloroacetate (6a) under stirring for 15 min at room temperature in methanolic sodium methoxide to give the reaction product 7a. The IR (cm⁻¹) spectrum of product 7a showed the peaks of CN (2225.6) and CO (1743.9) of the newly introduced COOEt group. Its ¹H NMR (δ ppm) spectrum revealed the signals of -SCH₂-,-COOCH₂CH₃, -COOCH₂CH₃ protons and this confirms the good nucleophilicity of S in 5 that facilitates the electrophilic attack of 6a to afford 7a. Furthermore, 7a structure was elucidated through its cyclisation in ethanolic sodium ethoxide under reflux for 30 min to give the reaction product 8a whose IR spectrum showed no peaks of CN group and instead the bands of the newly formed NH₂ group were detected. Also, the ¹H NMR spectrum of this reaction product revealed no signals of -SCH₂- protons while that of NH₂ detected. Considering the data of both IR and ¹H NMR we concluded that both -SCH₂- and CN functional groups in (7a) involved in the cyclisation step to give the finally isolated 8a (cf. Exp. Part and Scheme 2).

Egypt. J. Chem. 56, No. 2 (2013)

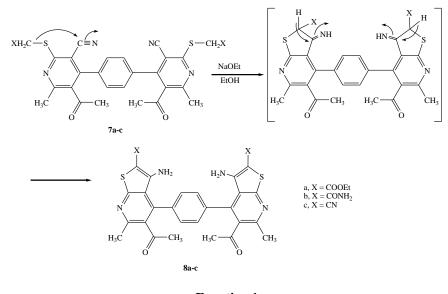


Similarly, compound 5 reacted with chloroacetonitrile (6c) under stirring for 15 min at room temperature in methanolic sodium methoxide to afford the corresponding 7c. Compound 7c underwent intramolecular cyclization *"Thrope-Ziegler reaction"* in ethanolic sodium ethoxide under reflux for 30 min to afford the corresponding thieno[2,3-*b*] pyridine derivative 8c (c.f. Equation 1). Also, compound 7b was obtained by reacting compound 5 with chloroacetamide in methanolic sodium methoxide under stirring at room temperature for 30 min. Unlike 8a,c compound 8b couldn't be prepared by the previously mentioned method, it was prepared by the reaction of compound 5 with chloroacetamide in ethanolic sodium ethoxide under reflux for 5 hr.



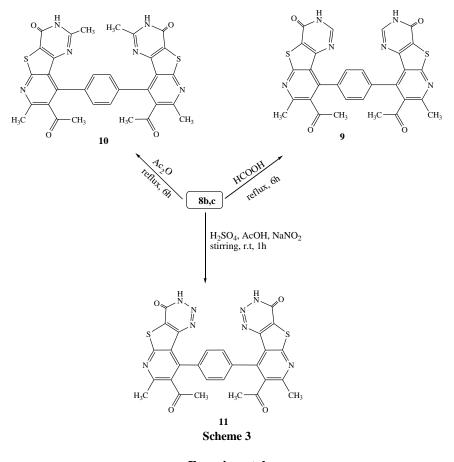
The structures of each of 7b,c and 8b,c were elucidated by considering the data of IR, ¹H NMR, spectral data as well as that of elemental analyses (*cf.* Experimental Part and Scheme 2). In contrast to the behavior of each of 6a-c towards compound 5, compounds 6d-g reacted with 5 under the same above mentioned reaction conditions to give directly the reaction products 8d-g, respectively whose structures were elucidated by considering the data of elemental analysis as well as that of spectral ones (*cf.* Experimental Part). It is important to report here that all trials to isolate the bis2-alkylthio derivatives 7d-g failed under varieties of experimental conditions. Compound 5 reacted with chloroacetic acid 6h in different way, where it reacted to give $2,2'-\{1,4-phenylenebis[3-cyano-5-acetyl-6-methylpyridine-4,2-diyl) thio]\}-dicarboxylic acid (7h) and all trials to cyclize it under varieties of experimental conditions failed, but the corresponding cyclized product 8h can be obtained indirectly through hydrolysis of 8a in ethanolic solution of 10% NaOH under reflux for 3 hr ($ *cf.*Experimental Part).

Egypt. J. Chem. 56, No. 2 (2013)



Equation 1

Mass spectra of products 7b,c,h and 8d-g were used as a good tool to confirm their structures, where their parent peaks are at m/z = 572, 537, 572, 881, 763,695 and 571, respectively which corresponding to the molecular weights of the molecular formulas C₂₈H₂₄N₆O₄S₂, C₂₈H₂₀N₆O₂S₂, C₂₈H₂₂N₄O₆S₂, C₄₀H₃₀Br₂N₆O₄S₂, C40H28Cl2N4O4S2, C40H30N4O4S2 and C30H26N4O4S2, respectively of the assigned structures. In addition, several peaks corresponding to the fragmentation of the parent peaks gave further confirmation for the assigned structures (cf. Exp. Part and Scheme 2). The structure of 8b,c was further confirmed via their reactions with each of formic acid, acetic anhydride, and nitrous acid to afford the reaction products 9-11, respectively. The IR (cm⁻¹) of these reaction products lack bands of CN and NH₂ groups and instead showed CO and NH groups. Considering the IR (cm⁻¹) in addition to the data of mass spectra and elemental analyses the structures of compounds 9-11 were established (cf. Experimental Part and Scheme 3). Reaction of 8c with acetic anhydride most probably proceeded via the acylation of the NH₂ group at 3-position, followed by partial hydrolysis of the CN group at 2-position to give CONH₂ group which underwent intramolecular cyclization to afford 10.



Experimental

All melting points were uncorrected. I.R. (KBr discs) spectra were recorded on a Shimadzu FTIR-8201PC Spectrophotometer. ¹H-NMR spectra were recorded on a Varian Mercury 300 MHz., and a Varian Gemini 200 MHz. spectrometers using TMS as an internal standard in DMSO-d₆ as a solvent. Chemical shifts were expressed as δ (ppm) units. Mass spectra were recorded on Agilent LC 1200/MS Ion Trap 6320 using APCI ionization source and the spectra is enhanced using acidified water/acetonitrile mobile phase and measured in the positive mode of the ion trap (molecular weights of most compounds are protonated ([M+H]⁺).

Synthesis of 3,3'-Benzene-1,4-diylbis(2-cyanoprop-2-enethioamide) (3)

A solution of (1) (0.134 g; 1 mmole) and (2) (0.2 g 2 mmole) in absolute ethanol (30 ml) containing a catalytic amount of piperidine (0.4 ml) was stirred for 2 hr. The formed reaction product was collected by filtration, washed with cold ethanol, and then crystallized from ethanol to give the corresponding 3, as

Egypt. J. Chem. 56, No. 2 (2013)

red crystals, yield 88%, mp >330 0 C, IR (ν cm⁻¹): 3343.8,3295.2 (NH₂), 3057 (aromatic-CH) and 2226.2 (CN); MS: 298 (M⁺, 11.5% corresponding to the molecular weight of the molecular formula C₁₄H₁₀N₄S₂ of the assigned structure), 264 (M⁺- H₂S, 100%); 230 (264 - H₂S, 5.1%), 265 (298-SH, 31.7%), 239 (265-CN, 3.5%), 186 (264-CHC(CN)CN, H, 1.3%0; Anal. for C₁₄H₁₀N₄S₂ (298.382) Calcd./Found (%): C(56.35/56.40%) H(3.38/3.42%) N(18.78/18.51%) S(21.49/21.53%).

Synthesis of 4,4'-Benzene-1,4-diylbis(5-acetyl-6-methyl-2-thioxo-1,2-dihydropyridine -3-carbonitrile) (5)

A solution of (3) (0.298 g; 1 mmole) and (4) (0.2 g 2 mmole) in absolute ethanol (30 ml) and pyridine 10ml containing a catalytic amount of piperidine (0.4 ml) was heated under reflux for 5 hr. The formed reaction product was collected by filtration, washed with cold ethanol, and then crystallized from ethanol to give the corresponding (5) as orange crystals, yield 56%, mp >330 $^{\circ}$ C, IR (ν cm⁻¹): 3164.1 (Pyridine-NH), 3058.8 (aromatic-CH)), 2948.2,2855.1 (aliphatic-CH), 2228.4 (CN), and 1694.2 (Acetyl-CO); MS: 459 ([M+H]⁺, 0.4%, corresponding to the molecular weight of the molecular formula C₂₄H₁₈N₄O₂S₂ of the assigned structure), 441 (459-H₂O, 100%), 423 (441- H₂O, 2.5%), 409 (423-CH₂, 0.7%), 394 (427-SH, 0.5%), 393 (427-H₂S, 0.2%), 426 (459- H₂S, 0.5%); Anal. for C₂₄H₁₈N₄O₂S₂ (458.554) Calcd./Found (%): C (62.86/62.89%) H (3.96/3.99%) O (6.98/7.01%) N(12.22/12.25%) S (13.99/ 14.02 %).

Synthesis of 7a-c,h and 8d-g (General method)

A mixture of 5 (0.458 g 1mmole) and ethyl chloroacetate (6a), 2-chloroacetamide (6b), chloroacetonitrile (6c), 1-[(4-bromo-phenyl)amino]-3-chloro-propan-2-one (6d), 2-bromo-1-(4-chlorophenyl)ethanone (6e), 2-bromo-1-phenylethanone (6f), 1-chloro-propan-2-one (6g), and chloroacetic acid (6h) (2 mmole) in sodium methoxide (prepared from 0.14 g of sodium and methanol 25 ml) was stirred at room temperature for 30 min. The formed precipitate was collected by filtration, washed with methanol then crystallized from ethanol to give 7a-c, 8d-g, 7h, respectively.

Diethyl 2,2'-{1,4-phenylenebis[3-cyano-5-acetyl-6-methylpyridine-4,2-diyl)thio]} diacetate (7a)

As pale yellow crystals, yielded by 70%, mp = 209 0 C; IR (ν cm⁻¹): 2926.1,2820.4 (aliphatic-CH), 2225.6 (CN), 1743.9 (ester-CO) and 1697.5(Acetyl-CO); MS: 631 ([M+H]⁺, 0.1%, corresponding to the molecular weight of the molecular formula C₃₂H₃₀N₄O₆S₂ of the assigned structure), 613 (631-H₂O, 0.6%), 586 (631-OEt, 40%), 585 (631-EtOH, 100%), 567 (613-EtOH, 0.5 %), 557 (585-CO, 32.3%), 539 (585-EtOH, 2.6%), 511 (539-CO, 6.4%), 483 (511-CO, 2%); ¹H NMR (DMSO- d₆) (δ ppm): 1.231 (t, 6H, 2CH₂CH₃), 1.647 (S, 6H, 2CH₃), 2.471 (S, 6H, 2COCH₃), 3.762 (q, 4H, 2<u>CH₂CH₃</u>), 4.192 (S, 4H, SCH₂) and 7.601 (m, 4H, ArH s); Anal, for C₃₂H₃₀N₄O₆S₂ (630.734) Calcd./Found(%): C(60.94/60.97%) H(4.79/4.82%) O(15.22/15.25%) N(8.88/8.91%) S (10.17/10.20%).

2,2'-{1,4-Phenylenebis[(3-cyano-6-methylpyridine-4,2-diyl)thio]]diacetamide (7b) As orange crystals, yielded by 72%, mp >330 $^{\circ}$ C; IR (ν cm⁻¹): 3427.2,3169.4 (NH₂), 3064.1 (aromatic-CH), 2227.9 (CN), 1690.7 (Acetyl-CO) and 1654.9 (amide-CO); MS: 572 (M, 0.2%, corresponding to the molecular weight of the molecular formula C₂₈H₂₄N₆O₄S₂ of the assigned structure), 556 (572-NH₂, 37%), 555 (572-OH, 17.2%), 554 (572-H₂O, 19.4%), 539 (555-NH₂, 7.4%), 527 (554-HCN, 3.8%), 483 (527-CONH₂, 3.1%), 323 (572-C₁₁H₁₁O₂N₃S, 100%); ¹H NMR (DMSO- d₆) (δ ppm): 1.589 (s, 6H, 2CH₃), 2.326 (s, 6H, 2CO<u>CH₃</u>), 4.125 (s, 4H, 2SCH₂), 5.518 (s, br., 4H, 2NH₂), 5.921 (br, 4H, 2NH₂) and 7.634 (m, 4H, Ar H's); Anal, for C₂₈H₂₄N₆O₄S₂ (572.658) Calcd./Found(%): C(58.73/58.76%) H(4.22/4.25%) O(11.18/11.21%) N(14.68/14.71%) S(11.20/11.23%).

2,2'-{1,4-Phenylenebis[(3-cyano-6-methylpyridine-4,2-diyl)thio]}dicyanomethane (7c) As orange crystals, yielded by 71%, mp = 235 0 C; IR (ν cm⁻¹): 2979.7,2930.4 (aliphatic-CH), 2249.4, 2226.7 (CN), and 1693.5 (Acetyl-CO); MS: 537 ([M+H]⁺, 100%, corresponding to the molecular weight of the molecular formula C₂₈H₂₀N₆O₂S₂ of the assigned structure), 520 (537-OH, 32%), 510 (537-HCN, 5.5%), 519 (537-H₂O, 100%), 501 (519-H₂O, 4.7%), 498 (537-CHCN, 11.6%), 497 (510-CH, 27.7%), 493 (519-CN, 11.6%), 492 (519-HCN, 10.2%), 483 (510-HCN, 2.3%); ¹H NMR (DMSO- d₆) (δ ppm): 1.986 (s, 6H, 2CH₃), 2.496(s, 6H, 2COCH₃), 4.454 (s, 4H, 2SCH₂) and 7.634 (m, 4H, Ar H s); Anal, for C₂₈H₂₀N₆O₂S₂ (536.628) Calcd./Found(%): C(62.67/62.7%) H(3.76/3.79%) O(5.96/5.98%) N(15.66/15.69%) S(11.95/11.98%).

2,2' - {1,4-Phenylenebis [3- cyano -5- acetyl- 6- methylpyridine -4, 2- diyl) thio]} dicarboxylic acid (7h)

As orange crystals, yielded by 95%, mp > 330 0 C; IR (ν cm⁻¹): 2952.5,2853.8 (aliphatic-CH), 2227.5 (CN), 1692.9 (Acetyl-CO) and 1681.2 (acid-CO); MS: 572 (M-2H, 0.4%, corresponding to the molecular weight of the molecular formula C₂₈H₂₂N₄O₆S₂ of the assigned structure), 555 (572-OH, 7%), 554 (572-H₂O, 0.7%), 536 (554-H₂O, 0.5%), 529 (572-CH₃CO, 9.1%), 527 (555-CO, 2.6%), 515 (572-CHCOO, 1.3%), 513 (527-CH₂, 0.9%), 510 (555-COOH, 0.4%), 460 (529-2CH₃CO,CN, 15.9%), 459 (515-CCOOO, 100%), 441 (459-H₂O, 1%); ¹H NMR (DMSO- d₆) (δ ppm): 1.762 (s, 6H, 2CH₃), 2.513 (s, 6H, 2COCH₃), 5.363 (s, 4H, 2SCH₂), 7.552 (m, 4H, ArH s) and 12.105 (s, br., 2H, COO<u>H</u>); Anal, for C₂₈H₂₂N₄O₆S₂ (574.626) Calcd./Found(%): C(58.52/58.55%) H(3.86/3.89%) N(9.75/9.78%) O(16.71/16.74%) S(11.16/11.19%).

4,4'- Benzene - 1, 4 - diylbis (1- {3-amino - 2 - [N - (4 - bromophenyl)-carbonyl]-6-methylthieno [2,3-b] pyridine - 5-yl}diethanone (8d)

As bright yellow crystals, yielded by 83%, mp = $152 \ {}^{0}$ C; IR ($\nu \ cm^{-1}$): 3464.4,3266.2 (NH₂), 3195.5 (NH), 3078.9 (aromatic-CH), 1699.4 (Acetyl-CO) and 1670.1 (amide-CO); MS: 881 (M ,0.2% corresponding to the molecular weight of the molecular formula C₄₀H₃₀N₆O₄S₂Br₂ of the assigned structure), 711 (881- NPhBr, 53%), 710 (M- NHPhBr, 100%), 683 (711- CO, 0.8%), 682 (710- CO, 2.3%), 540 (710- NphBr, 16.9%), 539 (710-NHPhBr, 35.5%), 513 (683- NPhBr, 3.6%), 512 (682-NPhBr, 2.4%), 511 (682-NHPhBr, 10.4%), 484 (512-

Egypt. J. Chem. 56, No. 2 (2013)

CO, 3.3%); ¹H NMR (DMSO-d₆) (δ ppm): 1.912 (s, 6H, 2CH₃), 2.645 (s, 6H, 2CO<u>CH₃</u>), 5.247 (s, br., 4H, 2NH₂), 6.251 (s, br., 2H, CON<u>H</u>), 7.825 (m, 12H, Ar'H's); Anal, for C₄₀H₃₀N₆O₄S₂Br₂ (882.64) Calcd./ Found(%): C(54.38/54.40%) H(3.43/3.46%) O(7.25/7.28%) N(9.52/9.55%) S(7.26/7.30%) Br(18.11/18.14%).

4,4'- Benzene - 1, 4 -diylbis(1-{3-amino-2-[(4-chlorophenyl)carbonyl]-6-methylthieno [2,3-b] - pyridin-5-yl}- diethanone) (8e)

As yellow crystals, yielded by 98%, mp = 188 0 C; IR ($v \text{ cm}^{-1}$): 3484.4, 3278.9 (NH₂), 1701.5 (CO); MS: 763 (M, 100% corresponding to the molecular weight of the molecular formula C₄₀H₂₈N₄O₄S₂Cl₂ of the assigned structure), 747 (763-NH₂, 54.1%), 745 (M-H₂O, 10.3 %), 731 (747-NH₂, 10%), 727 (745-H₂O, 34%), 651 (763-PhCl, 100%), 635 (651-NH₂, 3.7%), 633 (651-H₂O, 25.5%), 623 (651-CO, 7.3%); ¹H NMR (DMSO-d₆) (δ ppm): 1.785 (s, 6H, 2CH₃), 2.632 (s, 6H, 2CO<u>CH₃</u>), 5.416 (s, br., 4H, 2NH₂) and 7.816 (m, 12H, Ar`H's); Anal, for C₄₀H₂₈N₄O₄S₂Cl₂ (763.708) Calcd./Found(%): C(62.91/62.94%) H(3.70/3.73%) Cl(9.28/9.31%) O(8.38/8.41%) N(7.34/7.37%) S(8.40/8.43%).

4,4'-Benzene-1,4-diylbis(1-[3-amino-6-methyl-2-(benzoyl)thieno[2,3-b]pyridine-5yl]diethan-one) (8f)

As yellow crystals, yielded by 98%, mp = $172 \ {}^{0}$ C; IR ($v \ cm^{-1}$): 3476.4, 3299.9 (NH₂), 3055.3 (aromatic-CH), 1716.2 (Acetyl-CO) and 1699.4 (aromatic ketone-CO); MS: 695 ([M+H]⁺, 31.5% corresponding to the molecular weight of the molecular formula C₄₀H₃₀N₄O₄S₂ of the assigned structure), 679 (695- NH₂, 14.7%), 677 (695- H₂O, 100%), 661 (679- H₂O, 4.1%), 659 (677- H₂O, 25.3%), 634 (661- H₂O, 1.3%), 619 (695- C₆H₄, 15.9%), 573 (677- COC₆H₄, 34.2%), 555 (573- H₂O, 5.4%); ¹H NMR (DMSO-d₆) (δ ppm): 2.048 (s, 6H, 2CH₃), 2.555 (s, 6H, 2COCH₃), 6.901 (br, 4H, 2NH₂), 7.705 (s, 4H, Ar H S), 7.568-7.798 (m, 10H, 2COPh); Anal, for C₄₀H₃₀N₄O₄S₂ (694.824) Calcd./Found(%): C(69.14/69.17%) H(4.35/4.38%) N(8.06/8.09%) O(9.21/9.24%) S(9.23/9.27%).

4,4'-Benzene-1,4-diylbis(1,1'-(3-amino-5-acetyl-6-methylthieno[2,3-b]pyridine-2,5-diyl)di-ethanone) (8g)

As orange crystals, yielded by 88%, mp >330 0 C; IR ($v \text{ cm}^{-1}$): 3484.2, 3300.5 (NH₂), and 1702.2 (Acetyl-CO), 1697.5 (Acetyl-CO); MS: 571 ([M+H]⁺, 2.4 % corresponding to the molecular weight of the molecular formula C₃₀H₂₆O₄N₄S₂ of the assigned structure), 555 (571-NH₂, 8.4%), 553 (571-H₂O, 51.4%), 537 (555-H₂O, 6.7%), 535 (553- H₂O, 42.4%), 529 (571-COCH₂, 100%), 511 (529-H₂O, 31.4%), 495 (537-COCH₂, 3.1%), 493 (511-COCH₂, 16.6%); ¹H NMR (DMSO-d₆) (δ ppm): 2.018 (s, 6H, 2CH₃), 2.394 (s, 6H, 2COCH₃), 2.534 (s, 6H, 2COCH₃), 6.552 (br, 4H, 2NH₂), 7.662 (m, 4H, ArH⁻S); Anal, for C₃₀H₂₆N₄O₄S₂ (570.934) Calcd./Found(%): C(63.14/63.17%) H(4.59/4.62%) N(9.82/9.85%) O(11.21/11.24%) S(11.24/11.27%).

135

Synthesis of (8a,c)

A solution of 7a,c (0.63 g, and 0.536 1mmole) in sodium ethoxide (prepared from 0.14 g of sodium and ethanol 25 ml) was refluxed for 30 min. The formed precipitate was collected by filtration, washed with ethanol and crystallized from ethanol to give 8a,c.

Diethyl 4,4'(1,4-phenylene)bis(3-amino-5-acetyl-6-methylthieno[2,3-b]pyridine-2carboxylate (8a)

As yellow crystals yielded by 85%, mp = 302 °C; IR $v(cm^{-1})$: 3479.4, 3347.9 (NH₂), 1702.1 (ester-CO), 1686.6 (Acetyl-CO); MS: 631 ([M+H]⁺, 0.1% corresponding to the molecular weight of the molecular formula C₃₂H₃₀N₄O₆S₂ of the assigned structure), 586 (631-EtO, 45.8%), 585 (631- EtOH, 100%), 557 (585-CO, 4.1%), 539 (585-EtOH, 5.2%), 511 (557-EtOH, 0.3%), 483 (511-CO, 0.1%); ¹HNMR (DMSO-d₆) (δ ppm): 1.255 (t, 6H, 2CH₂CH₃), 1.921 (s, 6H, 2CH₃), 2.416 (s, 6H, 2CO<u>CH₃</u>), 3.758 (q, 4H, 2<u>CH₂CH₃</u>), 5.516 (br, 4H, 2NH₂), 7.001-7.589 (m, 4H, Ar`H`S); Anal., for C₃₂H₃₀N₄O₆S₂ (630.734), Calcd./Found (%): C(60.94/60.97%) H(4.79/4.82%) N(8.88/8.91%) O(15.22/ 15.25%) S(10.17/10.2%).

Diethyl 4,4'(1,4-phenylene)bis(3-amino-5-acetyl-6-methylthieno[2,3-b]pyridine-2carbo-nitrile) (8c)

As orange crystals yielded by 52%, mp >330 °C; IR $v(cm^{-1})$: 3468.5, 3349.3 (NH₂), 2199.1 (CN), 1701.3 (Acetyl-CO); MS: 537 ([M+H]⁺, 27.8% corresponding to the molecular weight of the molecular formula $C_{28}H_{20}N_6O_2S_2$ of the assigned structure), 522 (537-NH, 3.7%), 521 (537-NH₂, 19.3%), 519 (537-H₂O, 85%), 505 (519-CH₂, 10.1%), 504 (522-H₂O, 1.1%), 487 (505-H2O, 11.9%); ¹H NMR (DMSO-d₆) (δ ppm): 1.963 (s, 6H, 2CH₃), 2.543 (s, 6H, 2CO<u>CH₃</u>), 5.654 (s, br., 4H, 2NH₂) and 7.655 (m, 4H, Ar'H's); Anal., for $C_{28}H_{20}N_6O_2S_2$ (536.628), Calcd./Found (%): C(62.67/62.7%) H(3.76/3.79%) N(15.66/15.69%) O(5.96/5.99%) S(11.95/11.98%).

Synthesis of 4,4'-Benzene-1,4-diylbis(5-acetyl-3-amino-6-methylthieno[2,3-b]pyridine-2-carboxamide) (8b)

A solution of each of 5 (0.458 g 1mmole) and 2-chloroacetamide (0.187 g 2 mmole) was refluxed in sodium ethoxide (prepared from 0.14 g of sodium and ethanol 25 ml) for 5 hr. The formed precipitate was collected by filtration, washed with ethanol and crystallized from ethanol to give 8b, as yellow crystals. Yielded (68%); mp = 290 °C; IR ν (cm⁻¹): 3434.4, 3325.7 (NH₂), 1689.7 (Acetyl-CO), 1658.5 (Amide-CO); MS: 572 (M, 0.2% corresponding to the molecular weight of the molecular formula C₂₈H₂₄N₆O₄S₂ of the assigned structure), 557 (572-NH, 14%), 556 (572-NH₂, 39.9%), 555 (572-OH, 100%), 541 (556-NH, 0.7%), 539 (555-NH₂, 1.8%), 529 (557-CO, 0.2 %), 528 (555-HCN, 9.1%), 514 (529-NH, 0.2%), 486 (514-CO, 1.1%); ¹HNMR (DMSO-d₆) (δ pm): 1.943 (s, 6H, 2CH₃), 2.507 (s, 6H, 2COCH₃), 5.608 (br, 4H, 2NH₂), 5.845 (br, 4H, 2NH₂), 7.581 (m, 4H, Ar`H`S); Anal. for C₂₈H₂₄N₆O₄S₂ (572.658) Calcd./Found(%): C(58.73/58.76%) H(4.22/ 4.25%) O(11.18/11.21%) N(14.68/14.71%) S(11.2/ 11.23%).

Egypt. J. Chem. 56, No. 2 (2013)

Synthesis of 4,4'-Benzene-1,4-diylbis(5-acetyl-3-amino-6-methylthieno[2,3-b]pyridine - 2-carboxylic acid) (8h)

A solution of 8a (0.63 g 1mmole) in potassium hydroxide/ethanol mixture (prepared from 2.5g of potassium hydroxide in least amount of water mixed with 25 ml ethanol) was refluxed for 3 hr. The formed product is precipitated by acidification with acetic acid, collected by filtration, washed with ethanol and crystallized from ethanol to give 8h,as yellow crystals. Yield (89%); mp >330 0 C; IR v(cm⁻¹): 1744.7 (CO), 1698.9 (CO); MS: 575 ([M+H]⁺, 0.2% corresponding to the molecular weight of the molecular formula C₂₈H₂₂N₄O₆S₂ of the assigned structure), 557 (575-H₂O, 40%), 539 (557-H₂O, 2.8%), 522 (539-OH, 0.8%), 518 (575-CH₃CO,N 100%), 512 (557-COOH, 0.7%), 501 (518-OH, 7.1%), 500 (518-H₂O, 59.4%), 483 (539-2CO, 4.9%); ¹H NMR (DMSO-d₆) (δ ppm): 1.765 (s, 6H, 2CH₃), 2.583 (s, 6H, 2CO<u>CH₃</u>), 5.869 (s, br., 4H, 2NH₂), 7.825 (m, 4H, Ar'H's) and 12.541 (s, br., 2H COO<u>H</u>); Anal, for C₂₈H₂₂N₄O₆S₂ (576.642) Calcd./Found(%): C(58.32/58.45%) H(4.19/4.49%) N(9.72/9.78%) O(16.65/16.74%) S (11.12/11.19%).

Synthesis of 9 and 10 (General method)

A solution of each 8b or 8c (0.57 g, 0.536 g 1mmole) and each of 30 ml of (Formic acid, and Acetic anhydride as a mixture), was heated under reflux for 5 hr. The excess solvent was evaporated under reduced pressure. After cooling, The formed solid was collected by filtration, dried, and crystallized from the ethanol to give 9 & 10, respectively.

4,4'-Benzene-1,4-diylbis(8-acetyl-7-methylpyrido[3',2':4,5]thieno[3,2-d]pyrimidin-4(3H)-one) (9)

As yellow crystals yielded by (63%); mp >330 0 C; IR v(cm⁻¹): 3169.5 (NH), 1699.2 (Acetyl-CO), 1654.2 (pyrimidinone-CO); MS: 593 ([M+H]⁺, 0.5% corresponding to the molecular weight of the molecular formula C₃₀H₂₀N₆O₄S₂ of the assigned structure), 576 (593-OH, 22.4%), 575 (593- H₂O, 55.9%), 558 (576-H₂O, 34.8%), 557 (575- H₂O, 100%), 549 (576-HCN, 1.3%), 539 (557-H₂O, 17.6%), 531 (558-HCN, 0.3 %); ¹H NMR (DMSO-d₆) (δ ppm): 2.033 (s, 6H, 2CH₃), 2.502 (s, 6H, 2COCH₃), 7.425 (m, 6H, pyrimidinone and ArH⁻S), 12.906 (br, 2H, 2NH); Anal for C₃₀H₂₀N₆O₄S₂ (592.648) Calcd./Found(%): C(60.80/60.83%) H(3.40/3.43%) N(14.18/14.21%) O(10.8/10.83%) S(10.82/10.85%).

4,4'-Benzene-1,4-diylbis(8-acetyl-2,7-dimethylpyrido[3',2'-:4,5]thieno[3,2-d]pyramidin -4-(3H)-one) (10)

As beige crystals yielded by (63%); mp >330 0 C; IR v(cm⁻¹): 2947.9,2833.5 (aliphatic-CH), 1701.2 (CO); MS: 621 ([M+H]⁺, 0.2% corresponding to the molecular weight of the molecular formula C₃₂H₂₄N₆O₄S₂ of the assigned structure), 606 (621-CH₃, 0.9%), 604 (621-OH, 3.8%), 603 (621-H₂O, 6%), 588 (621-CH₃, 4.2%), 585 (603-H₂O, 4.1%), 579 (606-HCN, 100%), 561 (588- HCN, 7.8%), 544 (561-OH, 1.7%); ¹H NMR (DMSO-d₂) (δ ppm): 2.201 (s, 12H, 4CH₃), 2.555 (s, 6H, 2CO<u>CH₃</u>), 7.852 (m, 4H, ArH S), 12.417 (br, 2H, 2NH); Anal, for C₃₂H₂₄N₆O₄S₂ (620.702) Calcd. / Found (%): C (61. 92 / 61. 95 %) H(3.9/3.93%) N(13.54/13.57%) O(10.31/10.34%) S(10.33/10.36%).

Synthesis of 4,4'-Benzene-1,4-diylbis(8-acetyl-7-methylpyrido [3',2':4,5] thieno [3,2-d][1,2,3]triazin-4-(3H)-one) (11)

A Sodium nitrite solution 10% (5 ml) was added to a solution of each of 8b,c (0.57g, 0.536g 1 mmol) in concentrated sulphuric acid (5 ml) and glacial acetic acid (5ml) at 0 °C during 5 min, with stirring. The mixture was allowed to stand at room temperature for 30 min. The solid that precipitated on dilution with water was collected and recrystallized from dioxane to give 11, as orange crystals. Yield (83%); mp >330 $^{\circ}$ C; IR v(cm⁻¹): 3213.1(NH), 3096.5 (aromatic-CH), 1695.2 (Acetyl-CO); MS: 595 ([M+H]⁺, 0.1% corresponding to the molecular weight of the molecular formula C₂₈H₁₈N₈O₄S₂ of the assigned structure), 567 (595-N₂, 100%), 552 (567-NH, 1.4%), 551 (567-NH₂, 2%), 539 (567-N₂, 2.4%), 524 (552-CO, 12.6%), 523 (551-CO, 5.4%), 496 (524-N₂, 3.6%); ¹H NMR (DMSO-d₂) (δ ppm): 1.907 (s, 6H, 2CH₃), 2.506 (s, 6H, 2COCH₃), 7.616 (m, 4H, ArH`S), 15.546 (br, 2H, 2NH); Anal, for C₂₈H₁₈N₈O₄S₂ (594.624) Calcd./Found(%): C(56.56/56.59%) H(3.05/3.08%) N(18.84/18.87%) O(10.76/ 10.79%) S(10.78/10.81%).

References

- Abbas, A. A., Elneairy, M.A.A. and Mabkhot, Y.N., Versatile starting materials for novel 1, ω-bis(pyridine-4-ylphenoxy) alkanes and their corresponding bis(thieno[2,3b]pyridine-4-ylphenoxy) derivatives. J. Chem. Res. 124-126 (2001).
- 2. Bhat, A.R., Ather, F. and Azam, A., Characterization and antiamoebic activity as inhibitors of growth of *Entamoeba histolytica*. *Eur. J. Med. Chem.* **44**, 426-431(2009).
- Abdel-Fattah, A.M. and elsayed, M. M., Novel synthesis, reactions and anti-cancer activities of 4,4'-benzene-1,4-diylbis(6-phenyl-2-thioxo-1,2-dihydropyridine-3-carbonitrile). *Curr. Org. Chem.* 13, 1751-1757 (2009).
- 4. Griffin, A.C. and Britt, T.R., Effect of molecular structure on mesomorphism 12.Flexible-center siamese-twin liqud crystalline diesters-a" prepolymer" model *J. Am. Chem. Soc.* **103**, 4957-4957(1981).
- Galli, G., Laus, M. and Angeloni, A.S., Synthesis and thermotropic properties of new mesogenic diacrylate monomers. *Makromol. Chem.* 187, 289-294 (1986).
- Ringsdorf, H., Schlarb, B. and Venzmer, Molecular architecture and function of polymeric oriented systems: models for the study of organization, surface recognition, and dynamics of biomembranes. J. Angew. Chem., Int. Ed. Engl , 27, 115-158 (1988).
- Aguilera, C., Parra, M. and Fuentes, G.Z., Synthesis and mesomorphic properties of polymethylenebis [2- thio – 5 - (4', 4"n - alcoxybenzoyloxy) phenyl] - 1, 3, 4 – oxadiazole. *Naturforsch.*, 53b, 367-374 (1998).
- Braun, D. and Langendorf, R., Synthesis and characterization of low molecular weight organic glasses. J. Prakt. Chem. 341, 128-137 (1999).
- 9. Ariens, J., E.J. Ed. Academic Press New York, Vol. 1, 271-342 (1971).

- Attaby, F.A., Ali, M.A., Elghandour, A.H.H. and Ibrahim, Y.M., Synthesis, reactions, and antiviral activity of 6'-amino-2'-thioxo-1',2'-dihydro-3,4'-bipyridine-3',5'-dicarbo-nitrile. *Phosphorus Sulfur Silicon*, 182, 695-709 (2007).
- Abdel Rahman, A.E., Bakhite, E.A. and Al-Tafi, E.A., Synthesis and antimicrobial testing of some new S-substituted thiopyridines, thienopyridines, pyridothienopyrimidines and pyridothienotriazines. *Pharmazie*, 58, 372-377 (2003).
- Schnute, M.E., Cudaly, M.M., Brideau, R.J., Oma, F.L., Opkins, A. and Knechtel, M.L., 4-Oxo-4,7-dihydrothieno[2,3-b]pyridines as non-nucleoside inhibitors of human cyto-megalovirus and related herpes virus polymerases. *J. Med. Chem.*, 48, 5794-5804 (2005).
- Moloney, Methyl 3-hydroxythieno [2,3-b] pyridine -2-carboxylate, G.P. *Molecules*, 6, M203(2001).
- Attaby, F.A., Elghandour, A.H.H., Ali, M.A. and Ibrahem, Y.M., Synthesis, reactions, and antiviral activity of 1-(1H-Pyrazolo[3,4-b]pyridin-5-yl) ethanone and pyrido [2',3':3,4]-pyrazolo[5,1-c][1,2,4]triazine derivatives. *Phosphorus, Sulfur, and Silicon and the Related Elements*, 181, 1087-1102 (2006).
- Attaby, F.A., Elghandour, A.H.H., Ali, M.A. and Ibrahem, Y.M., Synthesis, characterization, and antiviral activities of pyridopyrazolotriazines. *Phosphorus, Sulfur, and Silicon* and the Related Elements, 182, 133-149 (2007).
- Abdel-Fattah, A.M., Shaif, L.M. and Attaby, F.A., Synthesis of heterocycles via 2thioxo-1,2-dihydropyridine-3-carbonitrile derivative. *Phosphorus, Sulfur, and Silicon* and the Related Elements, 183, 2443-2456 (2008).
- Attaby, F.A., Eldin, S.M., Elneairy, M.A. and El-Louh, A.K., Ractions of cyanothioacetamide: Synthesis of several new thioxohydro-pyridine-3-carbonitrile and thieno[2,3-b] pyridine derivatives. *Phosphorus, Sulfur, and Silicon and the Related Elements*, 179, 2205-2220 (2004).
- Attaby, F. A., Ramla, M.M. and Gouda, E.M., Synthesis, reactions, and biological activity of 4(1H-Indol-3-yl)-2-thioxopyridine derivatives. *Phosphorus, Sulfur, and Silicon and the Related Elements*, 182, 517-528 (2007).
- Attaby, F.A.; Ali, M.A., Elghandour, A. H. and Ibrahem, Y. M., Synthesis, reactions, and antiviral activity of 5'-acetyl-6'-methyl-2'-thioxo-1',2'-dihydro-3,4'-bipyridine-3'carbonitrile. *Phosphorus,Sulfur, and Silicon and the Related Elements*, 181, 1-14 (2006).
- Attaby, F.A., Abdel-Fattah, A.M., Shaif, L.M. and Elsayed, M.M., Anti-alzheimer and anti-COX 2 activities of the newly synthesized 2-substituted thienopyridines. *Curr. Org. Chem.* 14, 1654-1663 (2009).
- Attaby, F.A., Abdel-Fattah, A.M., Shaif, L.M. and Elsayed, M.M., Anti-alzheimer and anti-COX2 activities of the newly synthesized 2,3'-bipyridine derivatives (I). *Phosphorus, Sulfur, and Silicon and the Related Elements*, 185, 129-139 (2010).

- 22. Attaby, F.A., Abdel-Fattah, A.M., Shaif, L.M. and Elsayed, M.M., Anti-alzheimer and anti-COX2 activities of the newly synthesized 2,3'-bipyridine derivatives (II). *Phosphorus, Sulfur, and Silicon and the Related Elements*, **185**, 668-679 (2010).
- Attaby, F.A., Abdel-Fattah, A.M., Shaif, L.M. and Elsayed, M.M., Anti-alzheimer and anti COX-2 activities of 6-pyridin-3-yl-*1H*-pyrazolo[3,4-*b*]pyridin-3-amines. *Curr. Org. Chem.* 14, 2522-2530 (2010).

(Received 11/3/2013; accepted 6/8/2013)

التخليق ، التفاعلات والخصائص لمركب 4،4 - بنزين -4,1 دايل بيس (5- اسيتيل -6- ميثيل -2- ثيوكسو -2,1 داي هيدروبيريدين-3-كربونيتريل

فوزي علي عتابي ، مدحت محمد سعيد * وشريفة مصطفي أبوبكر ** قسم الكيمياء – كلية العلوم – جامعة القاهرة ،*قسم الكيمياء العضوية الفلزية والعضوية شبه الفلزية و**قسم المنتجات الطبيعية الميكروبية – المركز القومي البحوث – الجيزة – مصر.

يتفاعل بنزين – 4,1 - داي كربولدهيد (1) مع 2- سيانو ايثان ثيو أميد (2) ليعطي 3،3 - بنزين- 4,1 - دايل بيس (2- سيانوبروب-2- اينثيو أميد) (3) والذي بدوره يتفاعل مع بنتان – 4,2 - دايون (4) ليعطي المقابل 4,4 - بنزين -1,4 - دايل بيس (5- اسيتيل -6- ميثيل -2- ثيوكسو -1,2 - داي هيدروبيريدين -3- كربونيتريل) (5). تم التحقق من إمكانية تخليق المركب 5 في الدراسة الحالية عبر تفاعله مع كواشف متعددة ليعطي المخلق حديثا 4,4 - (4,1 - فينيلين) – بيس (5- استيل -3-أمينو -6- ميثيل ثينيو [2,3- b] بيريدينات 8 h-a. الحلقية غير المتجانسة المخلقة في الدراسة الحالية بيانات الأشعة تحت الحمراء ، طيف الرئين النووي لذرة الهيدروجين ، طيف الكتلة وكذلك التحليلات العنصرية.

Egypt. J. Chem. 56, No. 2 (2013)